

MASTER PLAN

ROOF PLAN WITH LANDSCAPE

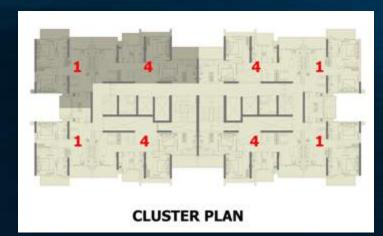
INNOVATIVE GREENS PLANNING



APARTMENT TYPES & AREAS

	Unit Type	AREAS (IN SQ FT)
TYPE 1	2 BHK + 2 TOILET	1250
TYPE 2	2 BHK + 2 TOILET	1350
TYPE 3	2 BHK + 2 TOILET	1400
TYPE 4	2 BHK + 2 TOILET + STUDY	1450
TYPE 5	3 BHK + 3 TOILET	1850
TYPE 6	2 BHK + 2 TOILET + SERVANT	1950
TYPE 7	3 BHK + 3 TOILET + SERVANT	2000

APPROX. FIGURES

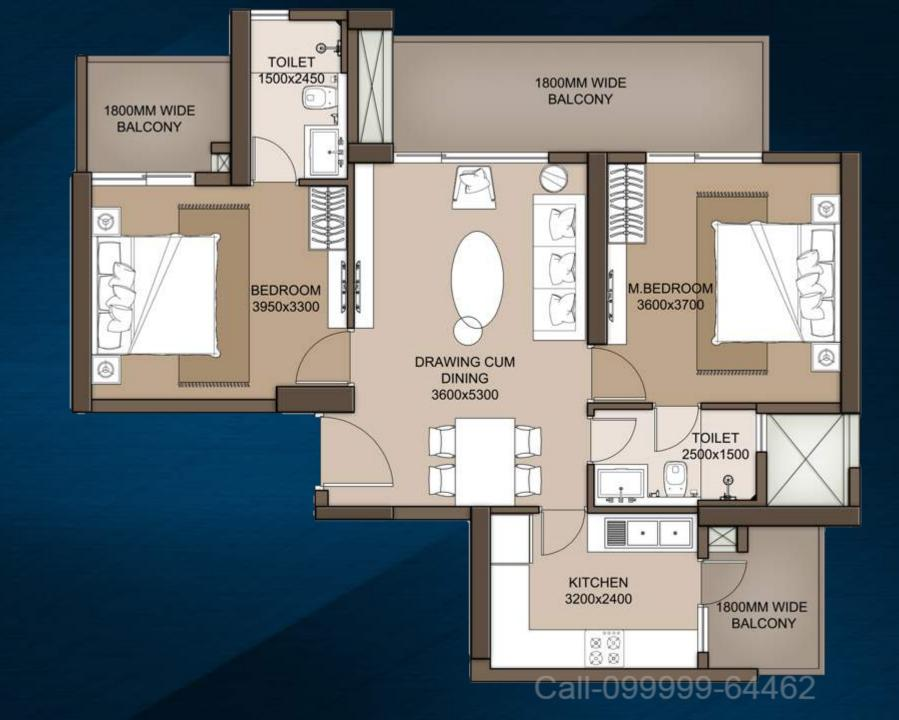




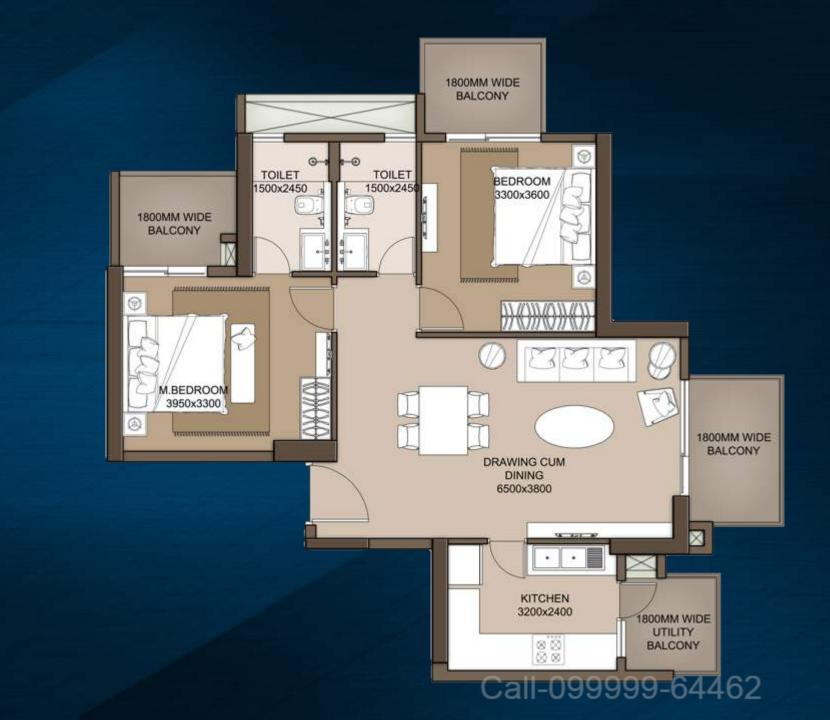
RESIDENTIAL UNIT: TYPE 2



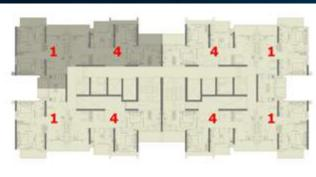
CLUSTER PLAN





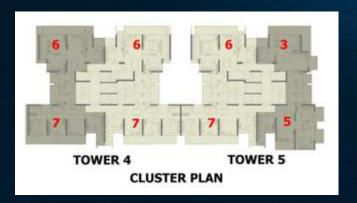


RESIDENTIAL UNIT: TYPE 4



CLUSTER PLAN











RESIDENTIAL UNIT: TYPE 7



CLUSTER PLAN



		RETAIN OR REFUSE PLANS	
	40:60	5:95	30:40:30
IN PER SQ. FT	POSSESSION LINKED PAYMENT PLAN	SUBVENTION TILL POSSESSION	POSSESSION LINKED PLANS
BSP	Rs. 9,900/-	Rs. 9,900/-	Rs. 9,900/-
INAUGURAL DISCOUNT	Rs. 1,000/-	Rs. 1,000/-	Rs. 1,000/-
HIGHLIGHT OF THE SCHEME	ASSURED RETURNS @ 9%	ADDITIONAL DISCOUNT OF Rs. 500/-	ASSURED PRICE BENEFIT - Rs. 1000/-
NET EFFECTIVE COST TO CUSTOMER	Rs. 7,300/- (NET OF 9% RETURN ON 40% OF Rs. 8,900/- TILL POSSESSION)	Rs. 6,900/- (NET OF SUBVENTION COST TILL POSSESSION)	Rs. 7,900/-

IN PER SQ. FT

40:60

POSSESSION LINKED PAYMENT PLAN

5:95

SUBVENTION
TILL POSSESSION
WITH CPR

30:40:30

POSSESSION LINKED PLAN WITH CPR

NET EFFECTIVE COST TO CUSTOMER

Rs. 7,300/-

(NET OF 9% RETURN ON 40% OF Rs. 8,900/- TILL POSSESSION)

Rs. 6,900/-

(NET OF SUBVENTION COST TILL POSSESSION)

Rs. 7,900/-

MASTERSTROKE PROPOSITION

YOU PAY 5%
WE PAY 5%
(ON BOOKING)

YOU PAY 5%
WE PAY 15%
(AT POSSESSION, IN CASE OF BUYBACK)

1) YOU PAY 30%
WE OFFER 100% TPR
2) YOU PAY 30%
WE PAY 30%
(AT POSSESSION, IN CASE OF BUYBACK)

MASTERSTROKE PROPOSITION
ONLY APPLICABLE ON FIRST 100 BOOKINGS OR 30TH SEPT'17