

LOW-RISE LUXURY RESIDENCES AT THE PALM DRIVE

A GARDEN WITH YOUR HOME ATTACHED





A LIFESTYLE UNLIKE ANY OTHER.

As part of Emaar MGF's vision to create a way of life that sets the standard for India. The Palm Drive promises to be a community. designed for contemporary living in a green sanctuary setting – a modern lifestyle in a haven of peace and tranquility. The design approach is to unify a contemporary architecture with a botanical environment and will include beautifully designed high-rise towers and superb villas to match the world's best.

A neighbourhood that will be defined by wonderful greenery. wide-open spaces and an uplifting sense of safety. security and community. The Palm Drive presents the perfect setting for you and your loved ones.




PURE LIVING PLEASURE.



SURROUNDED BY GREEN OPEN SPACES AND NATURAL TRANQUILITY.

The Palm Drive is located well away from the industrial areas in a serene sanctuary setting. Surrounded on all sides by up-and-coming residential neighbourhoods that have excellent infrastructure and access to the city's commercial sectors. The Palm Drive also enjoys wide open spaces and a fresh, green, natural environment.

The Palm Drive will have extensive recreational facilities that celebrate the outdoors, such as landscaped public areas, planted parks, jogging trails and walkways.



A GARDEN WITH YOUR HOME ATTACHED.

Surrender completely to natural beauty. Surround yourself with acres of refreshing greens. Experience what clean, healthy living should be.









ENJOY A RANGE OF FACILITIES IN LUSH GREEN SURROUNDINGS.

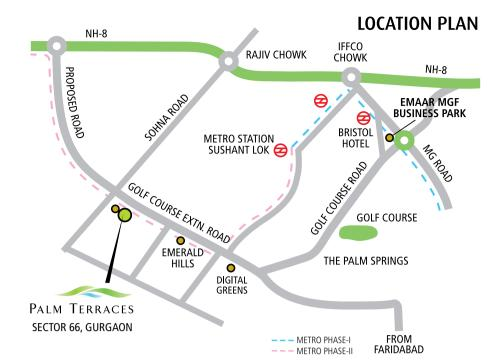
WELCOME TO THE LIFESTYLE OF THE PRIVILEGED.

Walk into your home and experience a great sense of space. Enjoy the feeling of luxury, quality and workmanship. And prepare to be welcomed by greens as you step out. Palm Terraces promises to offer a lifestyle currently limited to only the finest addresses of South and Central Delhi, one that is defined by greenery, wide-open spaces and an uplifting sense of safety and security. Undoubtedly the perfect home for you and your loved ones.

Alexant.

Contraction and the second second





- 25 minute drive to the Delhi International Airport
- Easy access from Express Highway to the city
- Strategically located in the emerging Suburban Business District on the Golf Course Extension Road
- Located in a thriving neighbourhood with schools and hospital nearby



LEGEND

- 1) Main Entrance
- IA) Entrance
- 2) Guard Room
- 3) Entrance Court
- 4) Water Body
- 4A) Rain Curtain
- 5) Feature Wall & Water Body
- 6) Drop-Off
- 7) Kids Play Area
- 8) Formal Garden
- 9) Club House I
- 9A) Club House II
- 10) Swimming Pool
- 11) Kids Pool
- 12) Swimming Pool Greens
- 12A) Central Greens
- 12B) Greens
- 13) Open Air Theatre
 - 14) Tennis Courts
 - 15) Primary School
 - 16) Playground
 - 17) EWS
 - 18) Shopping
 - Complex
 - 19) Palm Studios
 - 20) Nursery School
 - 21) Primary School



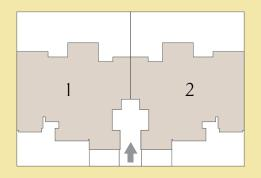
GROUND FLOOR PLAN

2100 SQ. FT. 4 BEDROOM, 4 BATHROOM, UTILITY. S.ROOM, FRONT & REAR LAWN AND LIFT

PALM TERRACES

2100 SQ. FT. 4 BEDROOM, 4 BATHROOM, UTILITY. S.ROOM AND LIFT





KEY PLAN

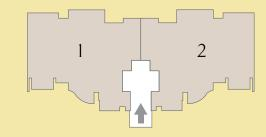
1 sq. metre = 1.196 sq. yard & 1 sq. metre = 10.76 sq. feet.

In the interest of maintaining high standards, all floor plans, layout plans, areas, dimensions and specifications are indicative and are subject to change as decided by the company or by any competent authority. Soft furnishing, cupboards, kitchen cabinets, furniture and gadgets are not part of the offering.

TYPICAL FLOOR PLAN

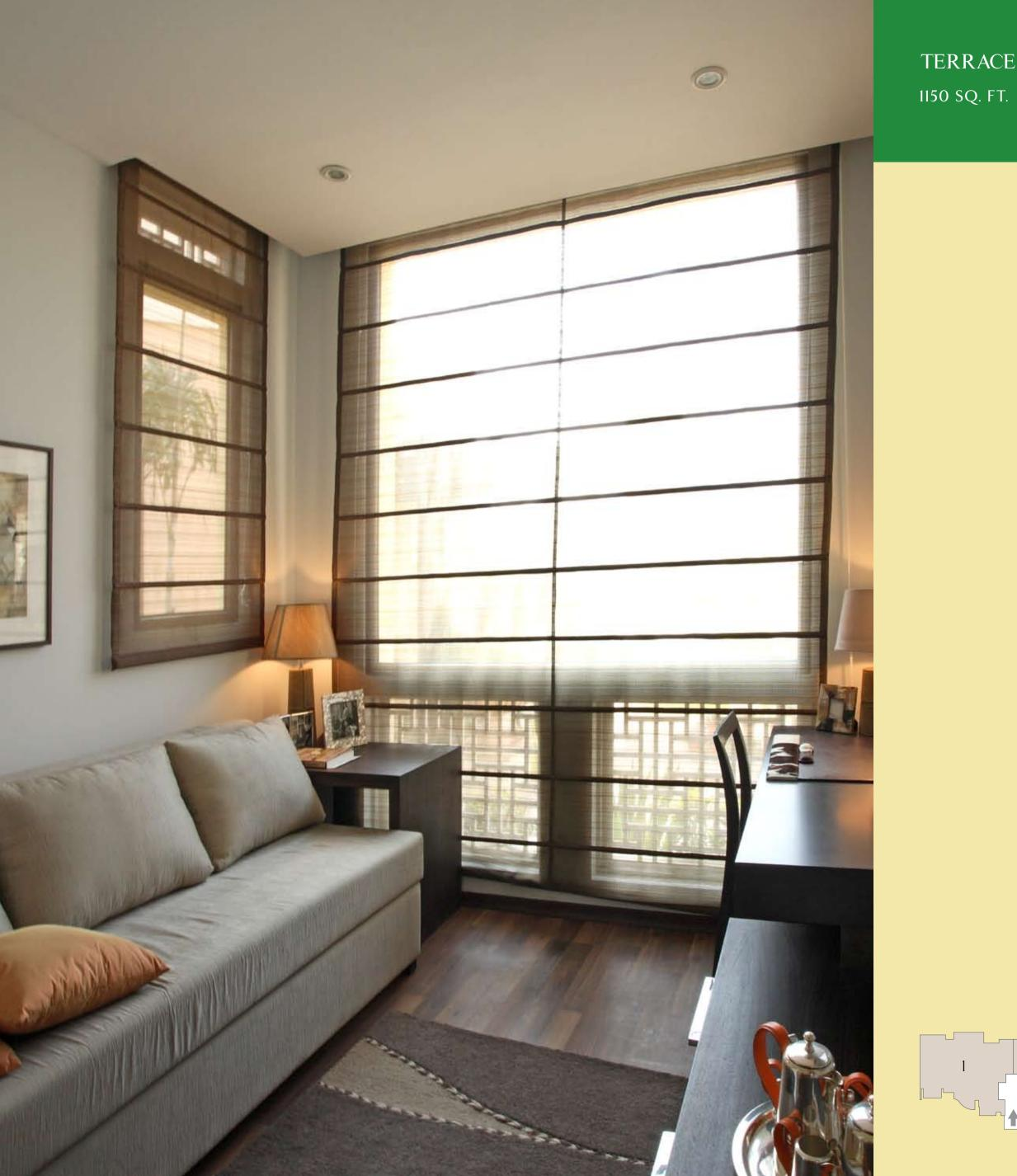
PALM TERRACES





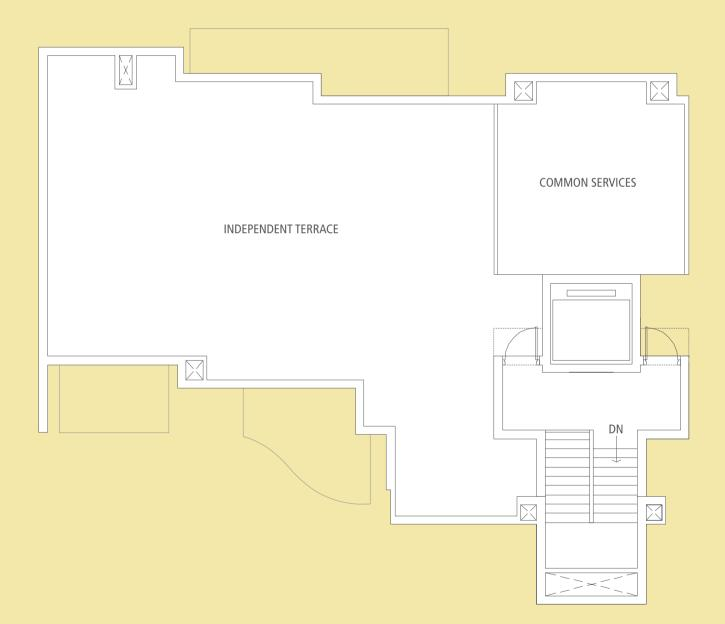
1 sq. metre = 1.196 sq. yard & 1 sq. metre = 10.76 sq. feet.

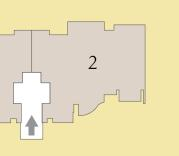
In the interest of maintaining high standards, all floor plans, layout plans, areas, dimensions and specifications are indicative and are subject to change as decided by the company or by any competent authority. Soft furnishing, cupboards, kitchen cabinets, furniture and gadgets are not part of the offering.



TERRACE FLOOR PLAN 1150 SQ. FT.

PALM TERRACES





1 sq. metre = 1.196 sq. yard & 1 sq. metre = 10.76 sq. feet.

In the interest of maintaining high standards, all floor plans, layout plans, areas, dimensions and specifications are indicative and are subject to change as decided by the company or by any competent authority. Soft furnishing, cupboards, kitchen cabinets, furniture and gadgets are not part of the offering.

KEY PLAN



PROPOSED STANDARD SPECIFICATIONS* FOR THE PALM TERRACES

WALLS

Living/Dining/Lobby/Family Room Master Bedroom Other Bedroom(s) Kitchen

Balconies/Terraces Master Toilet Other Toilets Servant/Utility Room

FLOOR

Living/Dining/Lobby/Family Room Master Bedroom Other Bedroom(s) Kitchen Balconies/Terraces Master Toilet Other Toilets Servant/Utility Room POP Punning with Arcylic Emulsion Paint POP Punning with Arcylic Emulsion Paint POP Punning with Arcylic Emulsion Paint Ceramic Tiles - 2 ft. Above Counter POP Punning with Arcylic Emulsion Paint Weather-Proof Paint Imported Marble Ceramic Tiles POP Punning with OBD

Imported Marble Wooden Laminated Flooring Wooden Laminated Flooring Vitrified Tiles Anti-Skid Tiles Imported Marble Vitrified Tiles Heavy Duty Ceramic Tiles

CEILING

Living/Dining/Lobby/Family Room Master Bedroom Other Bedroom(s) Kitchen Balconies/Terraces Master Toilet Other Toilets Servant/Utility Room POP Punning with Arcylic Emulsion Paint Weather-Proof Paint False Ceiling with Acrylic Emulsion Paint False Ceiling with Acrylic Emulsion Paint OBD

DOORS

Living/Dining/Lobby/Family Room

Master Bedroom

Other Bedroom(s)

Kitchen

Balconies/Terraces Master Toilet Other Toilets Servant/Utility Room Internal: Flush Door Shutters External: UPVC/Powder Coated Aluminum Main Entrance: Polished Teakwood Frame With Panelled Door Shutters Internal: Flush Door Shutters External: UPVC/Powder Coated Aluminum Internal: Flush Door Shutters External: UPVC/Powder Coated Aluminum Internal: Flush Door Shutters External: UPVC/Powder Coated Aluminum External: UPVC/Powder Coated Aluminum Internal: Flush Door Shutters Internal: Flush Door Shutters Internal: Flush Door Shutters







WINDOWS/GLAZING UPVC/Powder Coated Aluminium Window Frames and Shutters OTHERS Living/Dining/Bedroom(s) Split AC Units Kitchen Modular Kitchen, Granite Counter Top with Back Splash in Granite, Stainless Steel Sink with Double Bowl and Drainage, CP Fittings Imported Chinaware, Imported CP Fittings, Master Toilet Marble Counter Imported Chinaware, Imported CP Fittings, **Other Toilets** Marble Counter **SWITCHES** Modular Switches **OTHER AMENITIES** 100% Power Back-up, Health Club Facility with Fully Equipped Unisex Gym Fitted with Cable TV, Jacuzzi, Dance & Aerobics Studio. Sports Facilties with Tennis Courts, Squash Court, Swimming Pool with Baby Splash, 24 Hour Running Filter, Shower and Changing Areas. Club with Lounge, Billiards/Pool Room, Cigar Lounge, Multi-Purpose Hall/Function Lounge with Bar and Multi-Cuisine Restaurant. Kids Crèche with Tot-Lots, Seesaws, Baby Slides, Sand Pit, Party Area & Mini-Club Cineplex. SECURITY

Perimeter Security

*All floor plans, specifications and images in this brochure are representative and are subject to change in the best interests of the development.



CREATING A NEW INDIA.

Emaar MGF Land Limited Corporate Office: ECE House 28 Kasturba Gandhi Marg, New Delhi 110 001

Sales Office: Emaar MGF Business Park Mehrauli-Gurgaon Road, Sikandarpur Chowk Sector 28, Gurgaon 122 002 Tel.: (+91 124) 442 1155 Email: thepalmdrive@emaarmgf.com

Toll Free: 1800-102-3643

www.emaarmgf.com